

01 Jan 2024

- USDINR
- EURINR
- GBPINR
- JPYINR



Kedia Stocks & Commodities Research Pvt. Ltd.







Currency	Expiry	Open	High	Low	Close	% Change
USDINR	29-Jan-24	83.3375	83.3375	83.1750	83.2575	-0.02
USDINR	27-Feb-24	83.3375	83.3900	83.2625	83.3425	-0.01
EURINR	29-Jan-24	92.2500	92.2500	92.0350	92.1400	-0.54
EURINR	27-Feb-24	92.2900	92.3450	92.1700	92.2675	-0.52
GBPINR	29-Jan-24	106.0000	106.2675	105.7600	105.9525	-0.50
GBPINR	27-Feb-24	106.0500	106.3225	105.8275	106.0050	-0.50
JPYINR	29-Jan-24	59.1825	59.2350	58.9400	58.9950	-0.72
JPYINR	27-Feb-24	59.4000	59.5800	59.2850	59.3325	-0.73

Open Interest Snapshot

	-	<u> </u>		
Currency	Expiry	% Change	% Oi Change	Oi Status
USDINR	29-Jan-24	-0.02	-1.12	Long Liquidation
USDINR	27-Feb-24	-0.01	7.12	Fresh Selling
EURINR	29-Jan-24	-0.54	-11.15	Long Liquidation
EURINR	27-Feb-24	-0.52	-5.67	Long Liquidation
GBPINR	29-Jan-24	-0.50	-12.98	Long Liquidation
GBPINR	27-Feb-24	-0.50	-6.65	Long Liquidation
JPYINR	29-Jan-24	-0.72	8.74	Fresh Selling
JPYINR	27-Feb-24	-0.73	28.65	Fresh Selling

Global Indices

Index	Last	%Chg
Nifty	21731.40	-0.22
Dow Jones	37689.54	-0.05
NASDAQ	15011.35	-0.56
CAC	7543.18	0.11
FTSE 100	7733.24	0.14
Nikkei	33464.17	-0.22

International Currencies

Currency	Last	% Change
EURUSD	1.1038	0.00
GBPUSD	1.2732	0.00
USDJPY	141.03	0.00
USDCAD	1.325	0.00
USDAUD	1.468	0.00
USDCHF	84.16	0.07















SELL USDINR JAN @ 83.35 SL 83.5 TGT 83.2-83.1.

Trading Levels

Expiry	Close	R2	R1	PP	\$1	S2
29-Jan-24	83.2575	83.43	83.35	83.26	83.18	83.09
27-Feb-24	83.3425	83.46	83.40	83.33	83.27	83.20

Observations

USDINR trading range for the day is 83.09-83.43.

Rupee remained in range on rising expectations of the U.S. Federal Reserve easing monetary policy cycle.

India's April – Nov fiscal deficit at 9.07 trln rupees

RBI's Das said that India is one of the world's fastest-growing major economies with a rising potential growth profile.

OI & Volume



Currency **Spread USDINR FEB-JAN** 0.0850













SELL EURINR JAN @ 92.25 SL 92.4 TGT 92.05-91.9.

Trading Levels

Expiry	Close	R2	R1	PP	\$1	S2
29-Jan-24	92.1400	92.36	92.25	92.14	92.03	91.92
27-Feb-24	92.2675	92.43	92.35	92.26	92.18	92.09

Observations

EURINR trading range for the day is 91.92-92.36.

Euro dropped after an uptick in 7-year US Treasuries has sparked a pullback into the safe haven USD.

There is no rift between Italy and its European Union partners over the euro zone bailout fund, Economy Minister Giancarlo Giorgetti said


The European Union as a whole, consumer sentiment rose by 1.5 points to -16.0.

OI & Volume



Spread

Currency	Spread
EURINR FEB-JAN	0.1275













SELL GBPINR JAN @ 106 SL 106.25 TGT 105.7-105.5.

Trading Levels

Expiry	Close	R2	R1	PP	\$1	S2
29-Jan-24	105.9525	106.50	106.22	105.99	105.71	105.48
27-Feb-24	106.0050	106.54	106.27	106.05	105.78	105.56

Observations

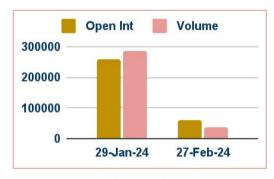
GBPINR trading range for the day is 105.48-106.5.

GBP dropped as conditions of a technical recession in the UK economy are strengthening

ONS indicated that the economy contracted by 0.1% in the third quarter of 2023.

The BoE is not expecting growth in the final quarter of 2023, which indicates a technical recession is highly likely.

OI & Volume



Spread

Currency	Spread	
GBPINR FEB-JAN	0.0525	











SELL JPYINR JAN @ 59.15 SL 59.3 TGT 59-58.9.

Trading Levels

Expiry	Close	R2	R1	PP	\$1	S2
29-Jan-24	58.9950	59.35	59.18	59.06	58.89	58.77
27-Feb-24	59.3325	59.70	59.52	59.40	59.22	59.10

Observations

JPYINR trading range for the day is 58.77-59.35.

JPY dropped weighed by the Bank of Japan's refusal to undo massive stimulus

BOJ Governor Kazuo Ueda recently stated that the likelihood of Japan's economy getting out of the low-inflation environment

Retail sales in Japan rose 5.3% year-on-year in November 2023, accelerating for the first time in three months

OI & Volume



Spread

Currency	Spread
JPYINR FEB-JAN	0.3375



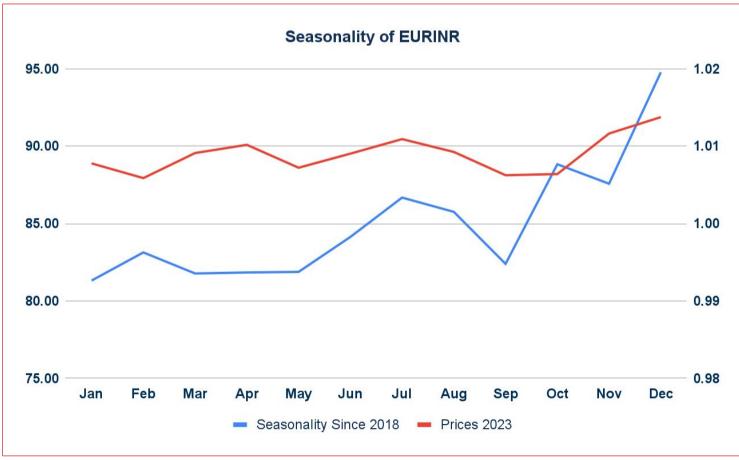






































Economic Data

Date	Curr.	Data
Jan 2	EUR	Spanish Manufacturing PMI
Jan 2	EUR	German Final Manufacturing PMI
Jan 2	EUR	Final Manufacturing PMI
Jan 2	EUR	M3 Money Supply y/y
Jan 2	USD	Final Manufacturing PMI
Jan 2	USD	Construction Spending m/m
Jan 3	EUR	Spanish Unemployment Change
Jan 3	EUR	German Unemployment Change
Jan 3	USD	FOMC Member Barkin Speaks
Jan 3	USD	ISM Manufacturing PMI
Jan 3	USD	JOLTS Job Openings
Jan 3	USD	ISM Manufacturing Prices
Jan 4	USD	FOMC Meeting Minutes
Jan 4	EUR	German Final Services PMI
Jan 4	EUR	Final Services PMI

Date	Curr.	Data
Jan 4	USD	Challenger Job Cuts y/y
Jan 4	USD	ADP Non-Farm Change
Jan 4	USD	Unemployment Claims
Jan 4	USD	Final Services PMI
Jan 4	USD	Natural Gas Storage
Jan 4	USD	Crude Oil Inventories
Jan 5	EUR	German Retail Sales m/m
Jan 5	EUR	Core CPI Flash Estimate y/y
Jan 5	EUR	CPI Flash Estimate y/y
Jan 5	EUR	PPI m/m
Jan 5	USD	Average Hourly Earnings m/m
Jan 5	USD	Non-Farm Employment Change
Jan 5	USD	Unemployment Rate
Jan 5	USD	ISM Services PMI
Jan 5	USD	Factory Orders m/m

News

Japan's factory output declined in November, weighed by falls in autos production and clouding the outlook for the export-reliant economy. Industrial production fell 0.9% in November from the previous month, data from the Ministry of Economy, Trade and Industry (METI) showed. The reading was better than the median market forecast for a 1.6% drop. Motor vehicle production, which has underpinned industrial output, fell 2.5% in November from the prior month due to slowdowns in the manufacturing of small cars and engines, a METI official said. Output of electrical machinery and information and communication electronics equipment also fell 3.5%, due to sluggish demand in semiconductor and integrated-circuit testing equipment, the official said. Manufacturers surveyed by the industry ministry expect seasonally adjusted output to increase 6.0% in December and decline 7.2% in January. METI maintained its assessment of industrial output as "seesawing". Furthermore, a production halt at Toyota Motor (NYSE:TM)'s small car-unit Daihatsu due to safety scandal is expected to add downward pressure on output from January onward, the METI official said. Regarding the outlook on semiconductor production, the METI official expected a gradual recovery.

China's manufacturing activity likely contracted for the third consecutive month, weighed by soft demand for manufactured goods, a reading that would embolden calls for more policy support. The official purchasing managers' index (PMI) likely was at 49.5 in December from last month's 49.4, according to the median forecast of 24 economists in a poll conducted 22-28 December. The 50-point mark separates growth from contraction. The world's second-biggest economy has staggered following a feeble post-pandemic recovery, held back by a property crisis, local government debt risks and slow global growth. The government has in recent months unveiled a series of measures to prop up growth. New bank lending in China jumped less than expected in November, even as the central bank keeps policy accommodative to lift confidence and spur the recovery. China will strive to expand domestic demand, ensure a speedy economic recovery and promote stable growth, according to an interim report on the country's 14th five-year plan published by parliament.











This Report is prepared and distributed by Kedia Stocks & Commodities Research Pvt Ltd. Our SEBI REGISTRATION NUMBER - INH000006156. for information purposes only. The recommendations, if any, made herein are expressions of views and/or opinions and should not be deemed or construed to be neither advice for the purpose of purchase or sale through KSCRPL nor any solicitation or offering of any investment /trading opportunity. These information/opinions/ views are not meant to serve as a professional investment guide for the readers. No action is solicited based upon the information provided herein. Recipients of this Report should rely on information/data arising out of their own investigations. Readers are advised to seek independent professional advice and arrive at an informed trading/investment decision before executing any trades or making any investments. This Report has been prepared on the basis of publicly available information, internally developed data and other sources believed by KSCRPL to be reliable. KSCRPL or its directors, employees, affiliates or representatives do not assume any responsibility for or warrant the accuracy, completeness, adequacy and reliability of such information/opinions/ views. While due care has been taken to ensure that the disclosures and opinions given are fair and reasonable, none of the directors, employees, affiliates or representatives of KSCRPL shall be liable for any direct, indirect, special, incidental, consequential, punitive or exemplary damages, including lost profits arising in any way whatsoever from the information/opinions/views contained in this Report. The possession, circulation and/or distribution of this Report may be restricted or regulated in certain jurisdictions by appropriate laws. No action has been or will be taken by KSCRPL in any jurisdiction (other than India), where any action for such purpose (s) is required. Accordingly, this Report shall not be possessed, circulated and/ or distributed in any such country or jurisdiction unless such action is in compliance with all applicable laws and regulations of such country or jurisdiction. KSCRPL requires such a recipient to inform himself about and to observe any restrictions at his own expense, without any liability to KSCRPL. Any dispute arising out of this Report shall be subject to the exclusive jurisdiction of the Courts in India.



KEDIA STOCKS & COMMODITIES RESEARCH PVT LTD

Mumbai, India

SEBI REGISTRATION NUMBER - INH000006156

For more details, please contact: +91 93234 06035 / 96195 51022

Email: info@kediaadvisory.com

Regd.Off.: 1, 2, 3 & 4, 1st Floor, Tulip Bldg, Flower Valley Complex, Khadakpada Circle, Kalyan-(W), Mumbai-421301